REVISIONS				
LOC	LTR	DESCRIPTION	DATE	APPROVED

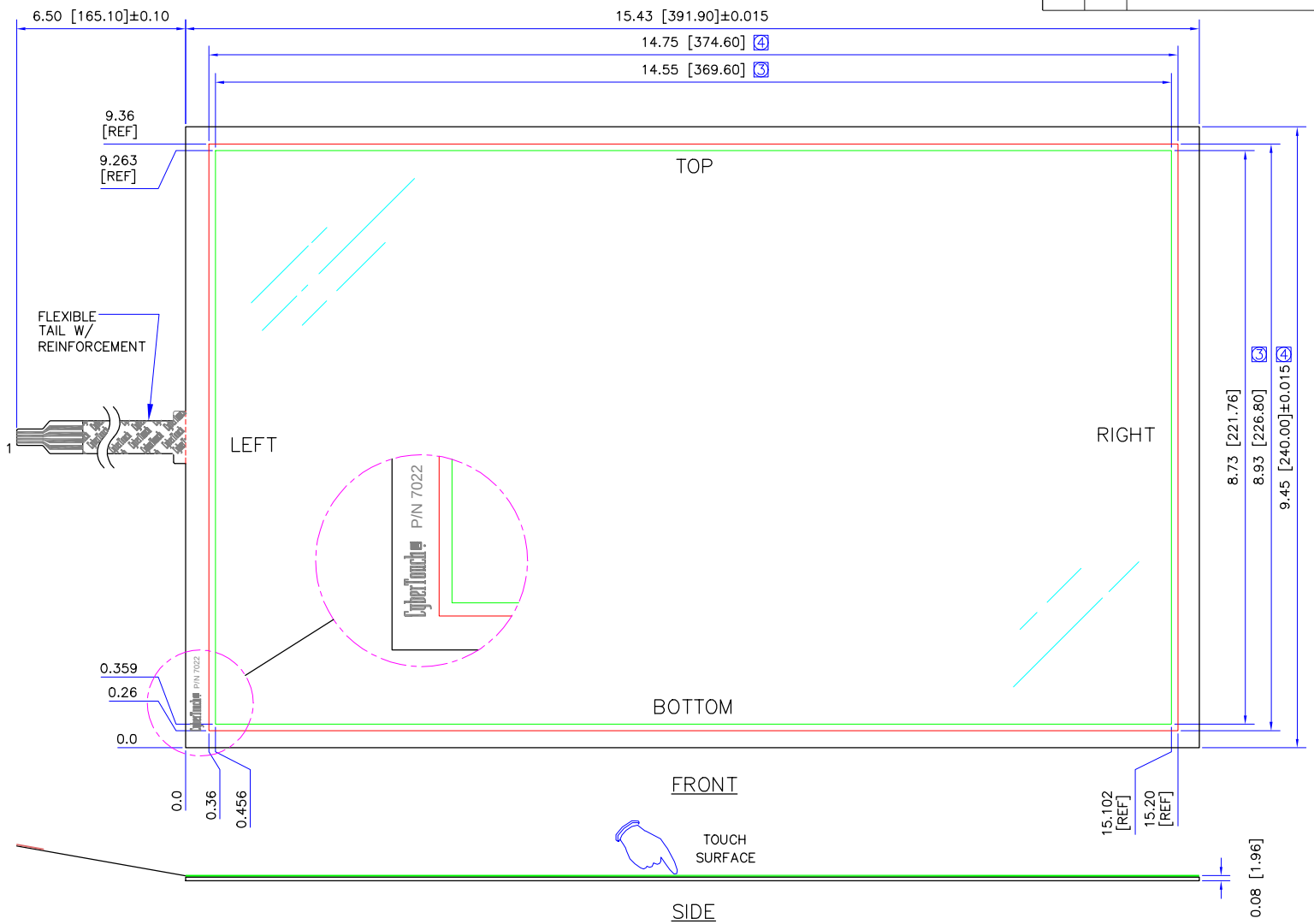

PINOUTS	
PIN	
1	RIGHT
2	BOTTOM
3	LEFT
4	TOP

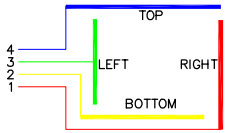

DIAGRAM

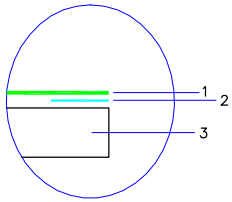

TOUCH SCREEN CROSS SECTION

1. DYNAMIC ELEMENT: 0.007 POLYESTER W/ 90% AR/AG
2. ADHESIVE: 0.004 ACRYLIC
5. SUPPORT: 0.074 GLASS

4 TRANSPARENT AREA: 8.93 [226.80] X 14.75 [374.60]
3 ACTIVE AREA: 8.73 [221.76] X 14.55 [369.60]
2 ACTUATION FORCE: 50–70 GRAMS
1 MAX CONTACT RESISTANCE: 10K OHMS
NOTES: (UNLESS OTHERWISE SPECIFIED)

THIS DRAWING AND THE DESIGN SHOWN THEREBY IS THE PROPERTY OF CyberTouch. ITS DISCLOSURE AND DISTRIBUTION IS FOR A LIMITED PURPOSE ONLY; ANY USE BEYOND SUCH LIMITATION IS NOT AUTHORIZED. NO REPRODUCTION THEREOF IS LISCENSED, BEYOND THE LIMITED PURPOSE FOR WHICH THE DRAWING IS SUPPLIED. THIS DRAWING AND ALL COPIES THEREOF SHALL REMAIN THE PROPERTY OF CyberTouch AND MUST BE RETURNED TO CyberTouch ON REQUEST

APPROVALS			
DATE	REV.	INITS.	
		ENG.	
		ADL.	
		MAN.	
		Q.A.	
CUSTOMER APPROVAL			

TOLERANCES UNLESS OTHERWISE SPECIFIED
.X .XX .XXX
±.15 ±.010 ± .005

APPROVALS	DATE
DESIGN A. GOHARI	031503
CAD N. FRANCISCO	031503

CyberTouch
Touch Screens.Touch Monitors.Touch Systems
(805)499-5000
www.cybertouchusa.com

TITLE
17" ANALOG FLAT TOUCH SCREEN

SCALE 1:0.40
PART NO. 7022B-XX-XX-XX
SHEET 1 OF 1